## L

## 2010-2011 GMT Reports for District (or Undistricted) District 27 B1

0 -5

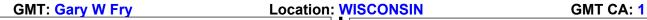
-10

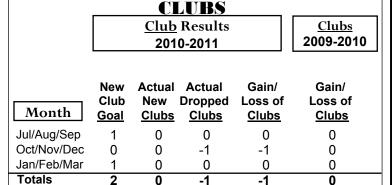
-15 -20

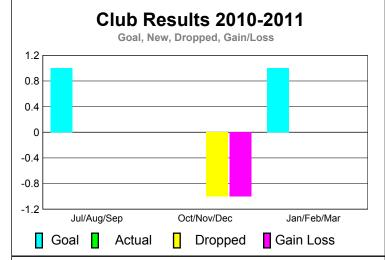
-25 -30

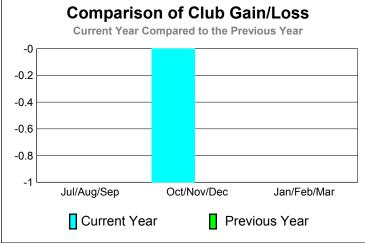
Jul/Aug/Sep

Current Year






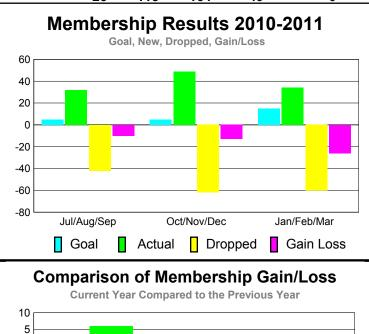




## YTD Status Quo Clubs 2010-2011



<u> </u>					
	<u>Membership</u> Results				<u>Membership</u>
	2010-2011				2009-2010
	Net	Actual	Actual	Gain/	Gain/
	Memb	New	Dropped	Loss of	Loss of
Month	Goal	<u>Memb</u>	<u>Memb</u>	<u>Memb</u>	<u>Memb</u>
Jul/Aug/Sep	5	32	-42	-10	6
Oct/Nov/Dec	5	49	-62	-13	-7
Jan/Feb/Mar	15	34	-60	-26	1
Totals	25	115	-164	-49	0



## **Gender Comparison 2010-2011**

Oct/Nov/Dec

Jan/Feb/Mar

Previous Year

